Air Conditioning

Product Information

MSZ-LN Inverter Heat Pump Wall Mounted System Making a
World of
Difference







The MSZ-LN range is a wall mounted system that blends energy efficiency with a sophisticated streamlined design. Finished with a range of deep, rich colours and a premium quality feel, this range utilises low GWP R32 refrigerant.

Key Features

- New stylish design, available in Ruby Red, Onyx Black, Pearl White and Natural White colours
- Highly energy efficient operation, utilising low GWP R32 refrigerant
- i-see Sensor provides customised comfort by automatically monitoring room occupancy, position and body temperatures
- Built in Wi-Fi interface enabling control and monitoring via the MELCloud app
- Double vanes operate independently to distribute airflow evenly throughout the room
- Plasma Quad Plus filter uses powerful plasma technology to filter out even microscopic particles
- Dual-Barrier Coating to the heat exchanger, fan and air duct prevents dust and grease accumulation
- Quiet operation with industry leading low noise levels
- Weekly timer
- Replace Technology available





Air Conditioning | Heating Ventilation | Controls



Product Information

MSZ-LN Inverter Heat Pump

Wall Mounted System

Making a World of Difference














Onyx Black (B)

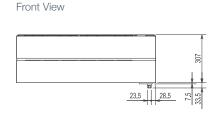
Natural White (W)

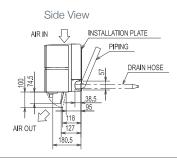
MSZ-LN - INDOOR UNITS		MSZ-LN25VG R/B/V/W	MSZ-LN35VG R/B/V/W	MSZ-LN50VG R/B/V/W	MSZ-LN60VG R/B/V/W
CAPACITY (KW)	Heating (nominal) Cooling (nominal)	3.2 (0.8 - 5.4) 2.5 (1.0 - 3.5)	4.0 (1.0 - 6.3) 3.5 (0.8 - 4.0)	6.0 (1.0 - 8.2) 5.0 (1.0 - 6.0)	6.8 (1.8 - 9.3) 6.1 (1.4 - 6.9)
	Heating (UK) Cooling (UK)	2.64 (0.66 - 4.45) 2.48 (0.99 - 3.47)	3.3 (0.83 - 5.2) 3.47 (0.79 - 3.96)	4.94 (0.82 - 6.75) 4.95 (0.99 - 5.94)	5.6 (1.48 - 7.66) 6.05 (1.38 - 6.84)
SHF (nominal)		0.97	0.90	0.77	0.75
COP / EER (nominal)		5.52 / 5.15	5.00 / 4.27	4.05 / 3.62	3.76 / 3.41
SCOP / SEER (BS EN14825)		5.2 / 10.5	5.1 / 9.5	4.6 / 8.5	4.6 / 7.5
ErP ENERGY EFFICIENCY CLASS	Heating/Cooling	A+++ / A+++	A+++ / A+++	A++ / A+++	A++ / A++
AIRFLOW (I/s)	Heating (SLo-Lo-Mid-Hi-SHi)	67-95-118-142-240	71-97-118-142-228	90-107-142-178-262	110-158-192-227-262
	Cooling (SLo-Lo-Mid-Hi-SHi)	71-97-118-147-198	71-97-118-147-213	95-127-148-177-232	118-147-177-212-262
PIPE SIZE MM (in)	Gas	9.52 (3/8")	9.52 (3/8")	9.52 (3/8")	12.7 (1/2")
	Liquid	6.35 (1/4")	6.35 (1/4")	6.35 (1/4")	6.35 (1/4")
SOUND PRESSURE LEVEL (dBA)	Heating (SLo-Lo-Mid-Hi-SHi)	19-24-29-36-45	19-24-29-36-45	25-29-34-39-47	29-37-41-45-49
	Cooling (SLo-Lo-Mid-Hi-SHi)	19-23-29-36-42	19-24-29-36-43	27-31-35-39-46	29-37-41-45-49
SOUND POWER LEVEL (dBA)		58	58	60	65
DIMENSIONS (mm)	Width x Depth x Height	890 x 233 x 307	890 x 233 x 307	890 x 233 x 307	890 x 233 x 307
WEIGHT (kg)		15.5	15.5	15.5	15.5
ELECTRICAL SUPPLY	·	Fed by Outdoor Unit	Fed by Outdoor Unit	Fed by Outdoor Unit	Fed by Outdoor Unit
LECTRICAL SUPPLY USE RATING (BS88) - HRC (A)		6	6	6	6
INTERCONNECTING CABLE No. CORES		4	4	4	4

The foot the of the office	· · · · · · · · · · · · · · · · · · ·	· · · · · · · · · · · · · · · · · · ·		
MUZ-LN - OUTDOOR UNITS	MUZ-LN25VG	MUZ-LN35VG 50 / 49	MUZ-LN50VG 54 / 51	MUZ-LN60VG 55 / 55
SOUND PRESSURE LEVEL (dBA) Heating/Cooling	49 / 46			
SOUND POWER LEVEL (dBA) Cooling	60	61	64	65
VEIGHT (kg)	35	35	40	55
DIMENSIONS (mm) Width x Depth x Height	800 x 285 x 550	800 x 285 x 550	800 x 285 x 714	840 x 330 x 880
ELECTRICAL SUPPLY	220-240v, 50Hz	220-240v, 50Hz	220-240v, 50Hz	220-240v, 50Hz
PHASE	Single	Single	Single	Single
SYSTEM POWER INPUT (kW) Heating/Cooling (nominal)	0.580 / 0.485	0.800 / 0.820	1.480 / 1.380	1.810 / 1.790
Heating/Cooling (UK)	0.523 / 0.406	0.722 / 0.686	1.335 / 1.151	1.632 / 1.494
TARTING CURRENT (A)	3.0	4.0	6.8	7.9
SYSTEM RUNNING CURRENT (A) Heating/Cooling [MAX]	3.0 / 2.5 [7.1]	4.0 / 3.9 [9.9]	6.8 / 6.3 [13.9]	7.9 / 7.9 [15.2]
USE RATING (BS88) - HRC (A)	10	10	16	16
MAINS CABLE No. CORES	3	3	3	3
MAX PIPE LENGTH (m)	20	20	20	30
MAX HEIGHT DIFFERENCE (m)	12	12	12	15
HARGE (kg) / CO ₂ EQUIVALENT (t) - R32 (GWP 675) - 7m	1.0 / 0.68	1.0 / 0.68	1.25 / 0.85	1.45 / 0.98
MAX ADDED QUANTITY (kg) / CO2 EQUIVALENT (t) - R32 (GWP 675)	0.26 / 0.18	0.26 / 0.18	0.26 / 0.18	0.46 / 0.32

PRODUCT DIMENSIONS











Telephone: 01707 282880

Mitsubishi Electric UK's commitment to the environment

UNITED KINGDOM Mitsubishi Electric Europe Living Environment Systems Division Travellers Lane, Hatfield, Hertfordshire, AL10 8XB, England General Enquiries Telephone: 01707 282880 Fax: 01707 278881

IRELAND Mitsubishi Electric Europe Westgate Business Park, Ballymount, Dublin 24, Ireland Telephone: Dublin (01) 419 8800 Fax: Dublin (01) 419 8890 International code: (003531)

Country of origin: United Kingdom — Agen — Thaland — Maleysia. (Mitsubshi Electric Europe 2017. Mitsubshi Electric are trademarks of Mitsubshi Electric Europe B.V. The company reserves the right to make any variation to the equipment described, or to withdraw or replace products without prior notification or public amountement. Mitsubshi Electric is constantly developing and improving its products. All descriptions, illustration of the publication price or this publication price or particular sand after the publication price or they continued and branch manner may be trademarks or registered trademarks of their respective owners.

Third party product and branch manner may be trademarks or registered trademarks of their respective owners.

The fuse rating is for guidance only. Please refer to the relevant databook for detailed specification. It is the responsibility of a qualified electrician/electrical engineer to select the correct cable size and fuse rating based on current regulation te specific conditions. Missuisini Electric's air conditioning equipment and heat pump systems contain a fluorinated greenhouse gas, RA104(MP-2088), R23(GWP-675), R407C (GWP-1774) or R134a (GWP-100). These GWP are based on RegulationIEU, No S17/2014 from IPCC of the distin. In case are as follows. R4104(GWP-1976), R25(GWP-505), R407C (GWP-1676) or GWP-1676). R413a (GWP-100).







